

The Saxo Market Call podcast - Tuesday, July 20, 2021

NOTE: The slides here that accompany the podcast will occasionally mention financial instruments that are not tradable for all retail clients, depending on the relevant appropriateness test. Financial instruments mentioned can range from low to high risk, and our thoughts on the market should not be viewed as investment recommendations, but inspiration and information to gain a better understanding of current market dynamics.



Another down day as warning signs from weak breadth confirmed



Saxo equity themes performance overview

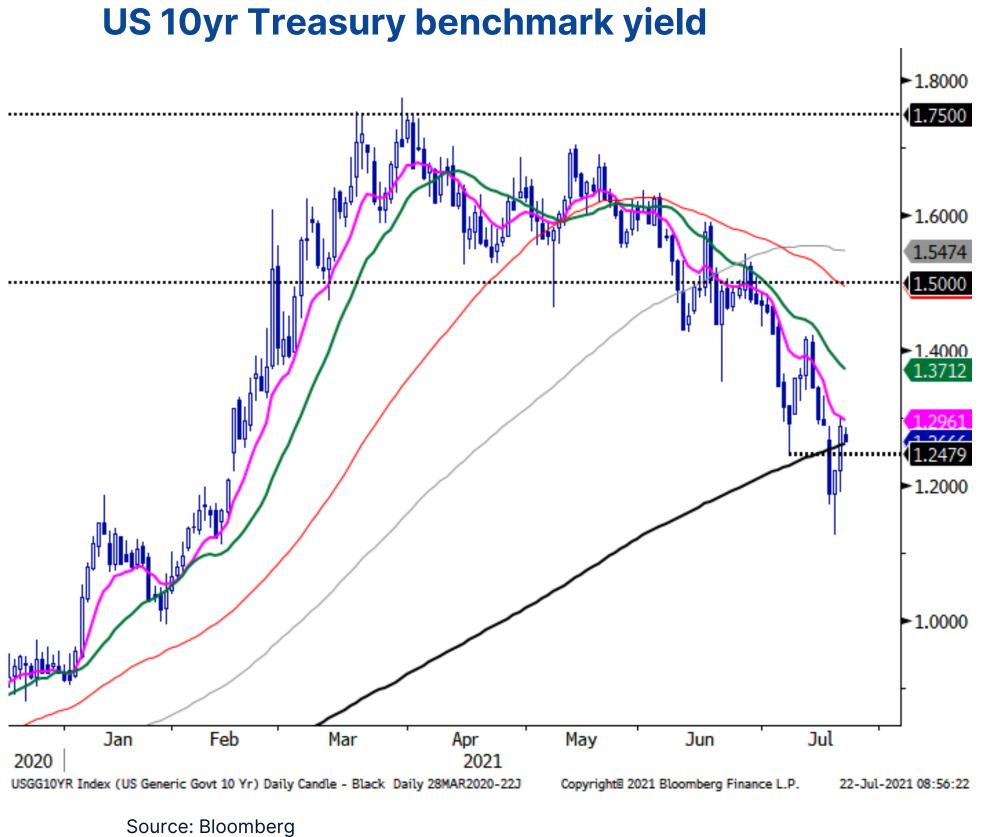
Sorted on one-day return

Theme	1D	MTD	YTD	1Y	5Y
Crypto & Blockchain	9.1	-14.3	49.5	734.7	NA
Cannabis	3.5	-7.8	40.6	100.2	1,357.5
Green Transformation	3.1	-2.9	-3.0	106.7	847.9
Travel	3.0	-4.5	4.9	48.2	57.2
Battery	3.0	1.6	10.5	134.1	508.6
Semiconductors	2.3	-3.3	15.9	56.1	500.3
3D Printing	2.3	-9.2	20.6	89.6	130.5
NextGen Medicine	1.9	-6.0	1.7	67.8	1,090.7
Commodity Sector	1.9	-3.2	16.4	45.5	136.9
Bubble Stocks	1.9	-6.7	-4.7	54.9	1,846.1
India (GDRs)	1.8	-0.3	26.0	68.8	106.2
Financial Trading	1.6	-1.5	21.5	41.1	245.2
E-commerce	1.5	-4.5	-0.9	54.9	742.3
Gaming	1.4	-6.4	-8.8	23.8	468.3
Mega Caps	1.1	-0.9	14.1	46.2	383.0
MSCI World (USD)	1.0	0.7	13.8	32.7	94.6
China Consumer & Technology	0.6	-5.6	-3.6	41.6	483.7
Cyber Security	0.6	4.1	12.3	46.6	331.0
Logistics	0.5	-3.2	27.4	70.8	183.8
MSCI EM (USD)	0.1	-4.3	2.8	23.1	68.9

Source: Bloomberg and Saxo Group



Huge run higher for safe haven US treasuries – 2-10 yield curve <100 bps

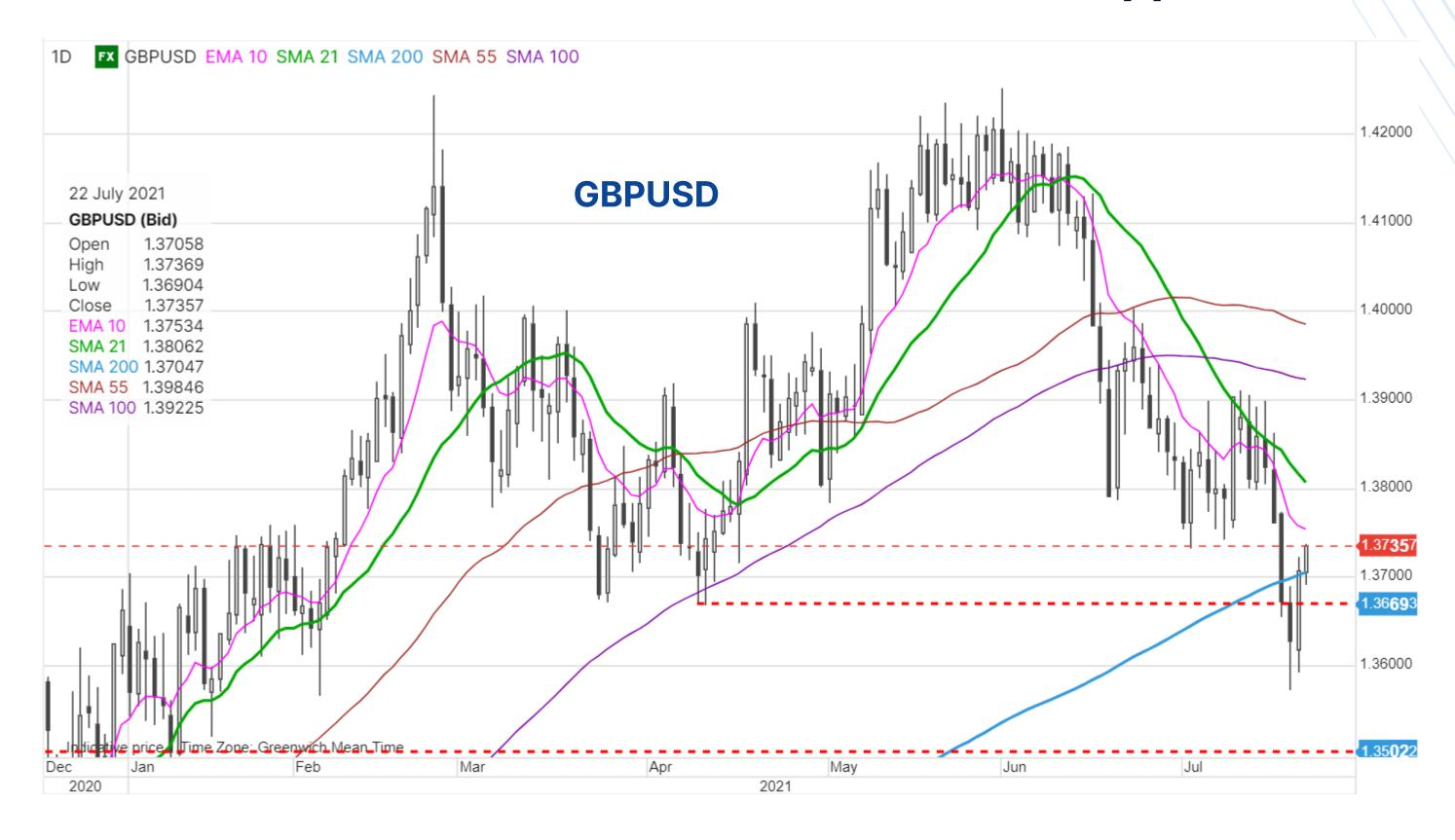


Dec '22 EuroDollar STIR future



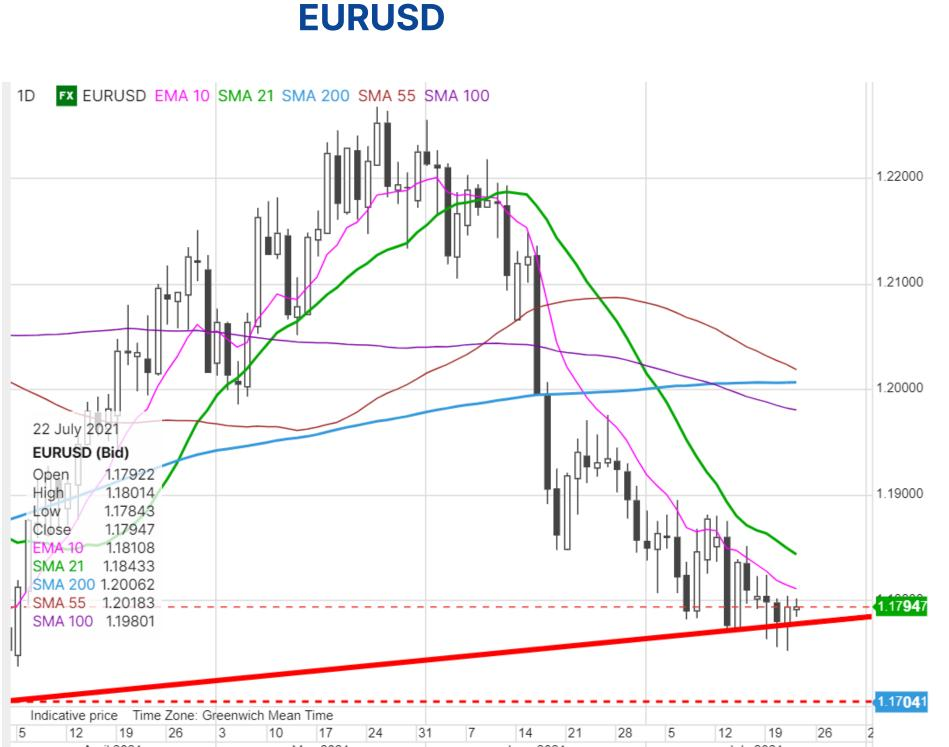
Source: Saxo Group

GBPUSD comes back after existential test of support





FX lagging, but responding to shift in risk sentiment. Key day for USD?



FX Board - Trend Evolution for G10 FX + CNH					Thursday, July 22, 2021					SAXO BANK			
	CLID	LICD	CNIII	IDV	CDD	CUE	ALID	CAD	NZD	CEV	NOK	VALL	VAC
Aggregate	EUR	USD	CNH	JPY	GBP	CHF	AUD	CAD	NZD	SEK	NOK	XAU	XAG
Trends ->	0.1	2.9	3.0	3.2	-0.6	2.9	-3.8	-1.2	0.4	-2.0	-4.9	1.2	-3.3
2D Change	-0.9	-1.3	0.0	-2.7	0.4	-0.2	0.1	2.4	0.0	-0.2	1.9	-1.8	0.3
5D Change	1.0	0.3	0.4	-0.7	-1.9	0.2	-1.5	1.7	-0.2	0.9	-0.3	-2.3	-3.7
↑ Mom	entum												
Frend readi	_		1										ļ <u>.</u>
Date	EUR	USD	CNH	JPY	GBP	CHF	AUD	CAD	NZD	SEK	NOK	XAU	XAG
22-Jul	0.1	2.9	3.0	3.2	-0.6	2.9	-3.8	-1.2	0.4	-2.0	-4.9	1.2	-3.3
21-Jul	0.5	3.5	3.3	4.1	-1.0	2.9	-4.1	-1.9	0.6	-2.0	-5.7	1.9	-3.5
20-Jul	1.0	4.2	3.1	5.9	-1.0	3.1	-3.9	-3.6	0.4	-1.8	-6.7	3.0	-3.6
19-Jul	0.5	3.6	2.6	5.5	-0.1	3.1	-3.6	-4.4	1.1	-2.3	-5.8	2.9	-2.4
16-Jul	-0.3	2.9	2.7	4.0	0.8	2.4	-2.8	-3.1	1.4	-2.9	-5.0	3.0	-0.8
15-Jul	-0.9	2.5	2.6	3.8	1.3	2.7	-2.3	-2.9	0.7	-2.8	-4.6	3.5	0.3
14-Jul	-1.3	2.4	2.0	3.0	1.2	2.8	-1.8	-2.1	0.4	-2.5	-3.9	2.7	-0.3
13-Jul	-1.2	3.0	1.8	2.8	1.4	2.9	-1.9	-1.6	-1.0	-2.2	-3.9	1.9	-0.7
12-Jul	-0.6	2.5	1.0	3.0	1.3	2.8	-2.2	-1.7	-0.8	-1.7	-3.5	1.4	-0.7
9-Jul	-0.6	2.9	1.1	3.7	1.0	2.7	-2.3	-2.0	-0.6	-1.7	-4.3	1.6	-1.0
8-Jul	-0.9	3.8	1.9	4.4	0.2	1.9	-2.4	-2.0	-0.1	-1.7	-5.0	1.7	-0.8
7-Jul	-1.8	3.9	2.6	2.6	0.2	-0.6	-1.2	-0.9	1.2	-2.2	-3.8	1.2	-0.3
6-Jul	-1.4	3.7	2.2	1.8	-0.2	-0.8	-1.2	-0.2	0.6	-1.7	-3.0	0.3	-0.2
5-Jul	-1.3	3.5	2.3	0.5	-0.5	-1.0	-1.5	1.0	0.0	-1.5	-1.6	-0.7	0.0
2-Jul	-0.9	4.2	2.5	0.5	-0.7	-0.9	-1.9	0.9	-0.3	-1.2	-2.1	-1.3	-0.6
1-Jul	-0.4	4.9	3.2	0.7	-0.6	-1.4	-2.4	-0.2	-1.0	-1.1	-1.9	-2.3	-1.5
30-Jun	-0.7	4.3	2.7	1.3	-0.2	-1.7	-2.0	-0.1	-1.2	-0.9	-1.6	-3.4	-2.1
29-Jun	-0.6	3.8	2.2	1.4	-0.5	-1.4	-1.6	-0.3	-0.9	-1.0	-1.2	-4.0	-2.9
28-Jun	-0.8	3.4	1.5	0.5	-0.4	-1.6	-0.7	0.3	-0.2	-1.1	-1.0	-3.7	-2.7
25-Jun	-1.0	3.5	1.1	0.0	-0.3	-1.4	-0.7	0.5	0.0	-0.9	-1.0	-4.0	-3.2
24-Jun	-1.0	4.0	0.9	0.2	0.9	-1.6	-1.1	0.3	-0.6	-0.6	-1.5	-4.4	-3.8
23-Jun	-0.9	4.6	1.1	0.8	1.6	-1.5	-1.6	0.5	-1.4	-1.0	-2.2	-4.4	-4.1
22-Jun	-0.7	5.2	2.0	2.2	1.3	-1.2	-2.3	0.1	-2.4	-1.5	-2.8	-4.5	-4.3
21-Jun	-0.8	5.9	3.4	3.5	1.2	-0.7	-2.4	-0.7	-3.2	-2.8	-3.5	-4.4	-3.8
18-Jun	-0.8	6.2	4.2	3.7	0.7	-0.4	-2.5	-1.0	-3.4	-3.3	-3.5	-4.7	-3.5

Source: Saxo Group

SAXO BANK Source: Bloomberg and Saxo Group

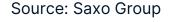
Earnings to watch this week; it's not time for margin squeeze

Thursday: Unilever, Intel, AT&T, Twitter, Snap, Biogen, Union Pacific, American Airlines, VeriSign

Friday: Honeywell, American Express, Schlumberger

American Airlines (AAL)





Slide 6

Macro – Calendar Highlights

Today's Calendar Highlights (all times GMT)

South Africa Rate Announcement (no time given)

0830 – UK Bank of England's Broadbent to speak

1000 – UK Jul. CBI Trends in Total Orders and Selling Prices,

CBI Business Optimism

1145 - ECB Rate Announcement

1230 – ECB President Lagarde Press Conference

1230 – US Jun. Chicago Fed National Activity Index

1230 – US Weekly Initial Jobless Claims

1230 – US Jun. Existing Home Sales

1430 – US Weekly Natural Gas Storage

1400 – Euro Zone Jul Consumer Confidence

Upcoming Economic Calendar Highlights

FRI: UK Jun. Retail Sales, Euro Zone Jul. Flash PMI, Russia

Key Rate Announcement

June 28 – FOMC Meeting

August 26-28 – Fed Jackson Hole



Appendix: US S&P 500 Index 5-year chart





Slide 8

Source: Saxo Group

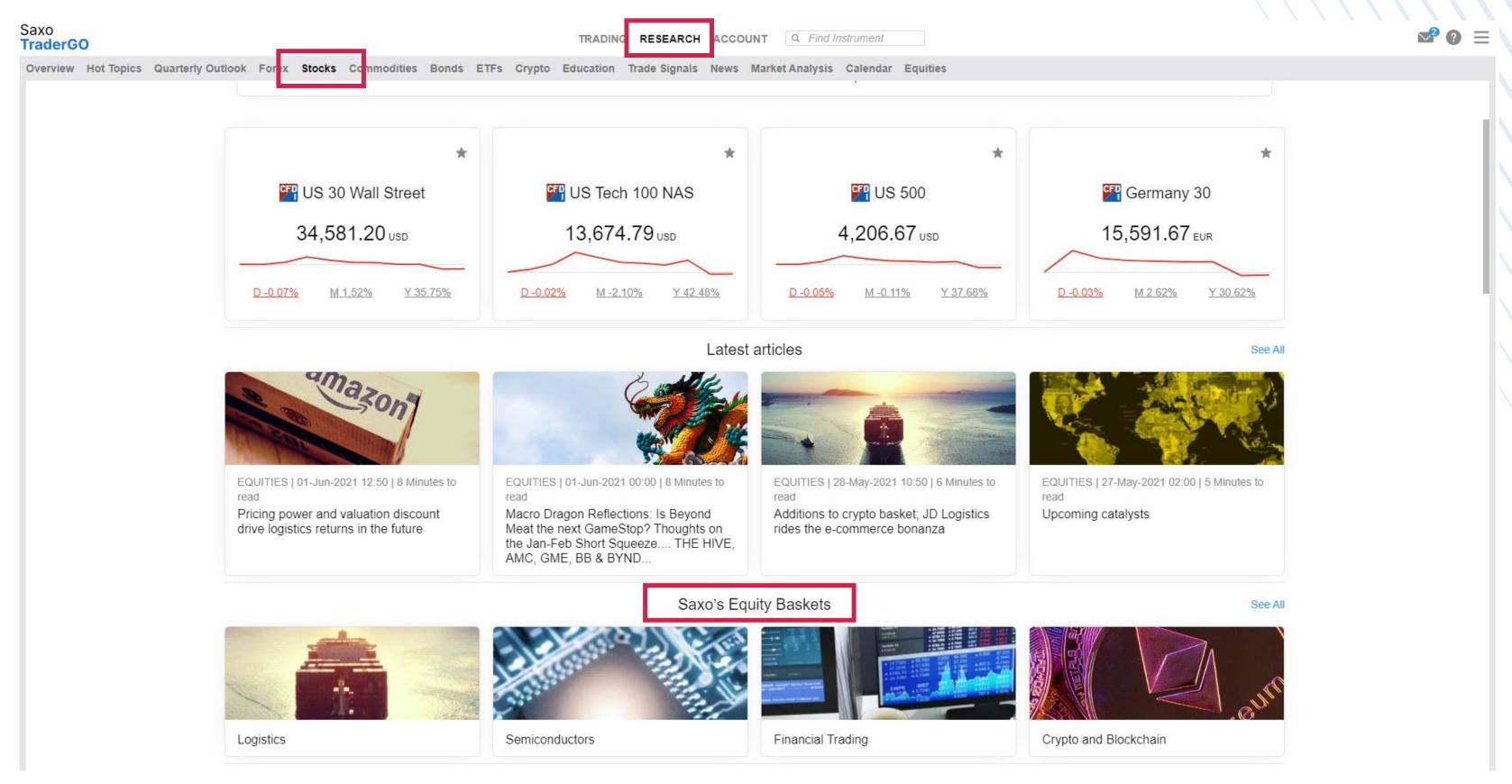
Appendix: American Airlines 5-year chart





Source: Saxo Group

Appendix: Where do you find the equity theme baskets?





Slide 10

Disclaimer

The Saxo Bank Group entities each provide execution-only service and access to Analysis permitting a person to view and/or use content available on or via the website. This content is not intended to and does not change or expand on the execution-only service. Such access and use are at all times subject to (i) The Terms of Use; (ii) Full Disclaimer; (iii) The Risk Warning; (iv) the Rules of Engagement and (v) Notices applying to Saxo News & Research and/or its content in addition (where relevant) to the terms governing the use of hyperlinks on the website of a member of the Saxo Bank Group by which access to Saxo News & Research is gained. Such content is therefore provided as no more than information. In particular no advice is intended to be provided or to be relied on as provided nor endorsed by any Saxo Bank Group entity; nor is it to be construed as solicitation or an incentive provided to subscribe for or sell or purchase any financial instrument. All trading or investments you make must be pursuant to your own unprompted and informed self-directed decision. As such no Saxo Bank Group entity will have or be liable for any losses that you may sustain as a result of any investment decision made in reliance on information which is available on Saxo News & Research or as a result of the use of the Saxo News & Research. Orders given and trades effected are deemed intended to be given or effected for the account of the customer with the Saxo Bank Group entity operating in the jurisdiction in which the customer resides and/or with whom the customer opened and maintains his/her trading account. Saxo News & Research does not contain (and should not be construed as containing) financial, investment, tax or trading advice or advice of any sort offered, recommended or endorsed by Saxo Bank Group and should not be construed as a record of our trading prices, or as an offer, incentive or solicitation for the subscription, sale or purchase in any financial instrument. To the extent that any content is construed as inve

Please read our disclaimers:

Notification on Non-Independent Investment Research (https://www.home.saxo/legal/niird/notification)

Full disclaimer (https://www.home.saxo/legal/disclaimer/saxo-disclaimer)

Full disclaimer (https://www.home.saxo/legal/saxoselect-disclaimer/disclaimer)

